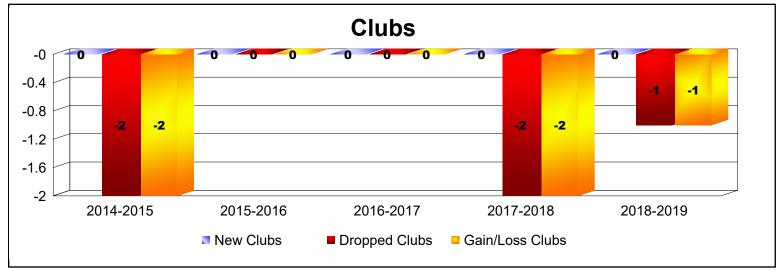
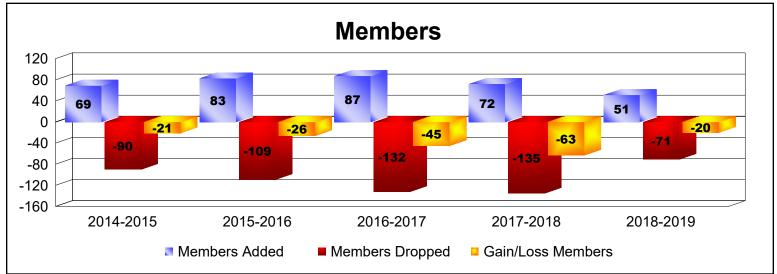
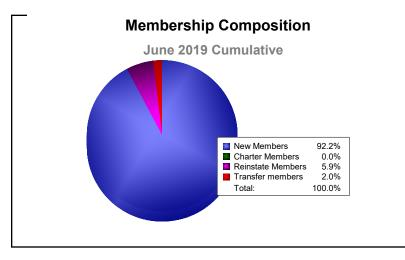
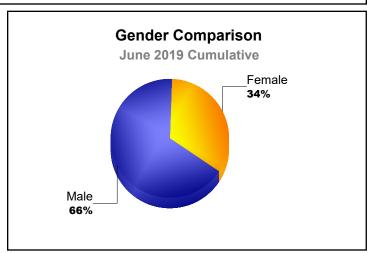
District U 4 As of June 2019 Cumulative

Year	New Clubs	Dropped Clubs	Gain/ Loss Clubs	New Members	Charter Members	Reinstate Members	Transfer Members	Total Member Added	Total Members Dropped	Gain/ Loss Members
2014-2015	0	-2	-2	54	1	6	8	69	-90	-21
2015-2016	0	0	0	74	1	6	2	83	-109	-26
2016-2017	0	0	0	79	1	4	3	87	-132	-45
2017-2018	0	-2	-2	45	2	23	2	72	-135	-63
2018-2019	0	-1	-1	47	0	3	1	51	-71	-20
Average	0	-1	-1	60	1	8	3	72	-107	-35









MBR0065 Page 1 of 1 10/23/2019 1:29:24PM